
TECHNICAL DATA SHEET 01/02

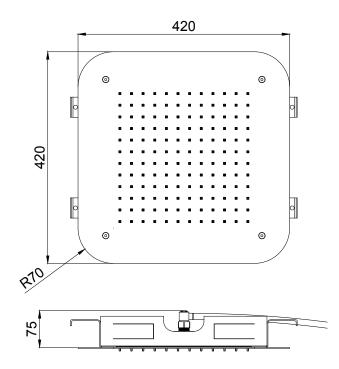


Product Type: Product Code: Product Name:	E044096	
Description:	Soffione a incasso Built-in Head Shower	
Dimensions: Material:		œ
Note: Notes:		nnection kit included

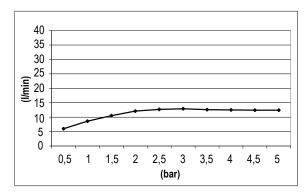
completamente ispezionabile | completely inspectionable



DIMENSIONS



FLOWRATE



MIN: 1 bar | MAX: 5 bar | BEST: 3 bar

TECHNICAL DATA SHEET 02/02

PRODUCT CARE

To avoid damages to the purchased equipment, please observe the following recommendations for use:

- Clean the plumbing before connecting the device.
- Periodically clean the water blade to avoid any limestone deposits that could compromise the good functioning.

Advice: The installation of a filter and water-softener system improves and extends the life of the devices and of the plant itself.

CLEANING OF METAL PARTS:

For an easy cleaning of the metal parts of the product, simply use a soft cloth moistened in water and soap or an anti-limestone detergent.

To avoid spots caused by calcium in water, we advise drying with a cloth after each use.

Advice: Please use only natural soap-based detergents avoiding those with alcohol, hydrochloric acid or phosphoric acid, bleach, chlorine etc. and those containing abrasive powders.

CERTIFICATIONS





PACKING



