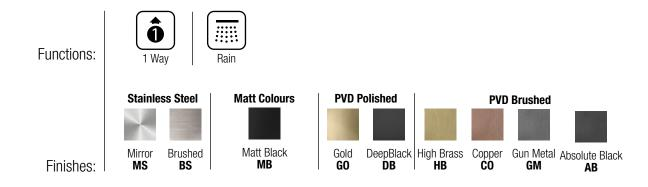
TECHNICAL DATA SHEET 01/02

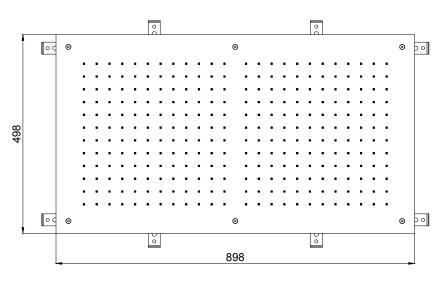


Product Type:	Built-In Head Shower
Product Code:	E044059
Product Name:	Rectangular Multifunction
Description:	Soffione a incasso Built-in Head Shower
Dimensions:	900x500 mm
Material:	Stainless Steel
Note:	connessioni connections G1/2" / NPT

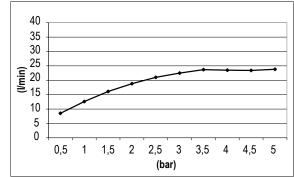
Notes: telaio incasso e kit di connessione inclusi | *built-in frame* and connection kit included completamente ispezionabile | *completely inspectionable* include kit fissaggio security fix per soffioni pesanti | *includes security fix* kit for heavy shower heads



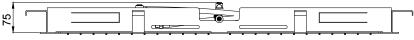
DIMENSIONS



FLOWRATE



MIN: 1 bar | MAX: 5 bar | BEST: 3 bar



TECHNICAL DATA SHEET 02/02

PRODUCT CARE

To avoid damages to the purchased equipment, please observe the following recommendations for use:

- Clean the plumbing before connecting the device.
- Periodically clean the water blade to avoid any limestone deposits that could compromise the good functioning.

Advice: The installation of a filter and water-softener system improves and extends the life of the devices and of the plant itself.

CLEANING OF METAL PARTS:

For an easy cleaning of the metal parts of the product, simply use a soft cloth moistened in water and soap or an anti-limestone detergent.

To avoid spots caused by calcium in water, we advise drying with a cloth after each use.

Advice: Please use only natural soap-based detergents avoiding those with alcohol, hydrochloric acid or phosphoric acid, bleach, chlorine etc. and those containing abrasive powders.

CERTIFICATIONS



PACKING

