

Product Type: | Built-In Head Shower

Product Code: **E044110**

Product Name: | Rectangular XXL Multifunction

Description: Soffione a incasso

Built-in Head Shower

Dimensions: 700x380 mm
Material: Stainless Steel




Note:

connessioni | connections G1/2" / NPT

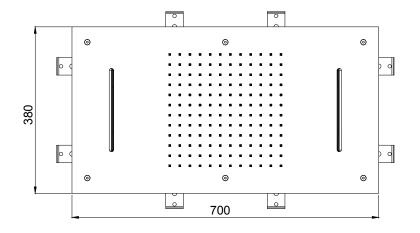
Notes: telaio incasso e kit di connessione inclusi | built-in frame and connection kit included

completamente ispezionabile | completely inspectionable

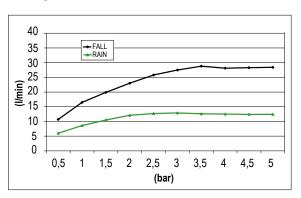
include kit fissaggio security fix per soffioni pesanti | includes security fix kit for heavy shower heads



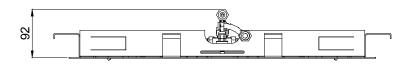
DIMENSIONS



FLOWRATE



MIN: 1 bar | MAX: 5 bar | BEST: 3 bar



PRODUCT CARE

To avoid damages to the purchased equipment, please observe the following recommendations for use:

- Clean the plumbing before connecting the device.
- Periodically clean the water blade to avoid any limestone deposits that could compromise the good functioning.

Advice: The installation of a filter and water-softener system improves and extends the life of the devices and of the plant itself.

CLEANING OF METAL PARTS:

For an easy cleaning of the metal parts of the product, simply use a soft cloth moistened in water and soap or an anti-limestone detergent.

To avoid spots caused by calcium in water, we advise drying with a cloth after each use.

Advice: Please use only natural soap-based detergents avoiding those with alcohol, hydrochloric acid or phosphoric acid, bleach, chlorine etc. and those containing abrasive powders.

CERTIFICATIONS



PACKING



ncs